Dlubal

Structural Analysis & Design Software





Dipl.-Ing. (FH) Andreas Hörold Organizer

Marketing & Public Relations Dlubal Software GmbH




Dipl.-Ing. (BA) Sandy Matula Co-Organizer

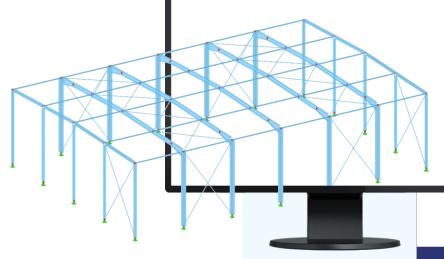
Customer Support Dlubal Software GmbH



Part 6 | Introduction to Steel Design

RFEM 6 for Students





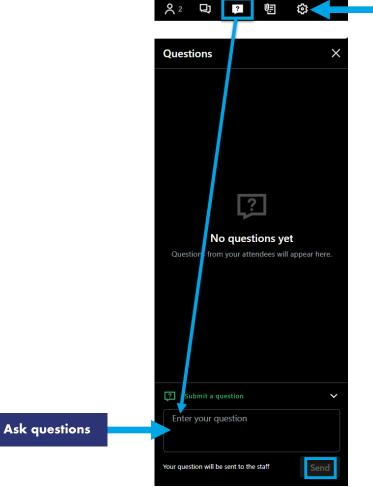
Questions During the Presentation

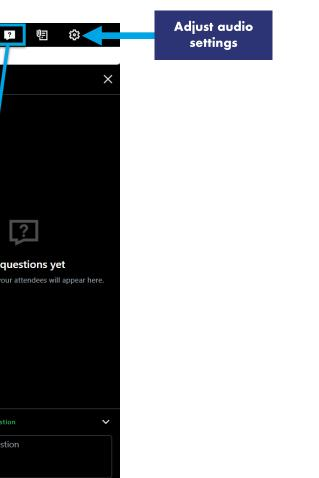


GoToWebinar Control Panel **Desktop**



E-mail: info@dlubal.com

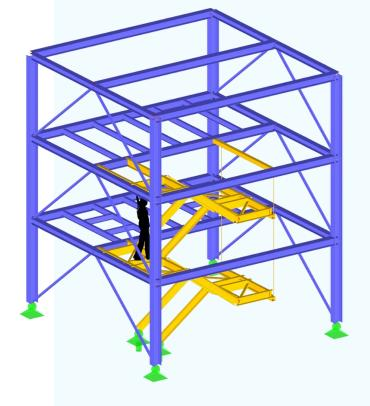




Training Series

01 Introduction to Member D)esign
-----------------------------	--------

- **02** Introduction to Strength of Materials
- 03 Introduction to FEM / FEA
- 04 Introduction to Timber Design
- **05** Introduction to Reinforced Concrete Design
- **06** Introduction to Steel Design

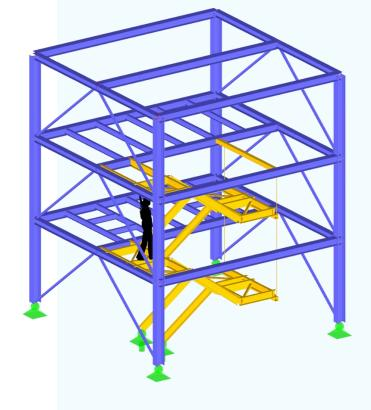




Training Series

01	Introduction to Member Design

- **02** Introduction to Strength of Materials
- 03 Introduction to FEM / FEA
- 04 Introduction to Timber Design
- 05 Introduction to Reinforced Concrete Design
- 06 Introduction to Steel Design

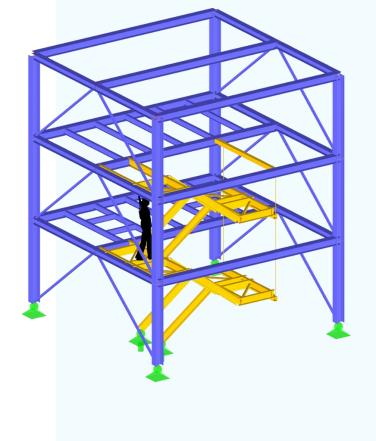




CONTENT

01 Theoretica	l Background
---------------	--------------

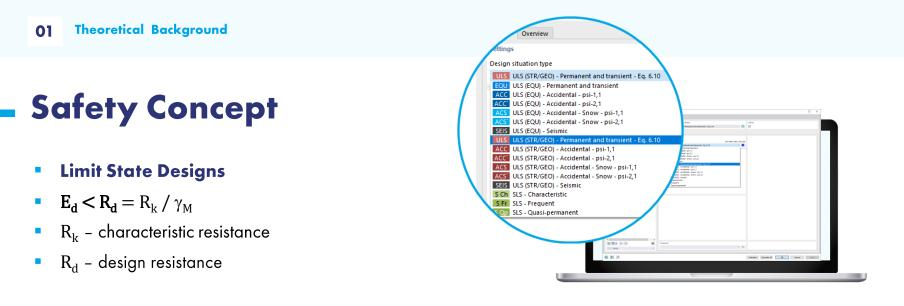
- 02 Introductory Example: Two-span beam
- 03 Imperfections
- **04** Stability proofs in the ULS
- 05 Example: Flat hall frame





Products for Design according to Eurocode 3





Factor of	llenne	EN 19	93-1-1	DIN EN 1993-1-1/NA						
safety	Usage	FUN	ACC	FUN	ACC					
γ _{м0}	Cross-section design	1.0	-	1.0	1.0					
γ_{M1}	Stability analysis	1.0	-	1.1	1.0					
γ _{M2}	Failure due to tension	1.25	-	1.25	1.15					

Dluba

Dluba

怸

Elastic or Plastic global analysis

сс	1	2	3	4						
Moment- Rotation Behavior	M M,pl M,el	M M,pl M,el Ø	M M,pl M,el	M M,pl M,el						
Rotation capacity	high	low	_	_						
Global Analysis	Р	Е	Е	Е						
Cross-Section Resistance	Р	Р	Е	E*						

Two-span beam



Information

- Beam: IPE 550, S235
- Geometry: see image
- Self-Weight: LC1: $g_k = 8,00 \text{ kN/m}$
- Imposed Load: LC2: q_k = 12,00 kN/m

Tasks

- Cross-Section Classification
- Cross-Section Design Checks
- Difference between elastic and plastic cross-section resistance
- Design check: EL-EL and EL-PL



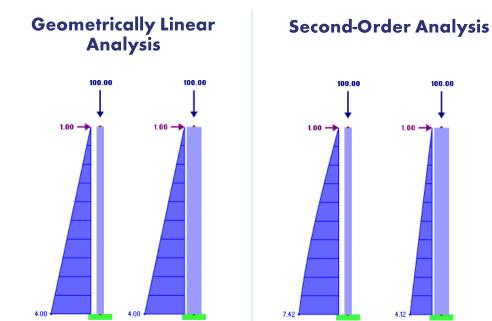
Effects of deformed geometry of the structure

Criterion

 $\alpha_{cr} = \frac{F_{cr}}{F_{Ed}}$

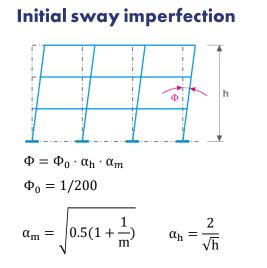
Geometrically linear analysis is sufficient if

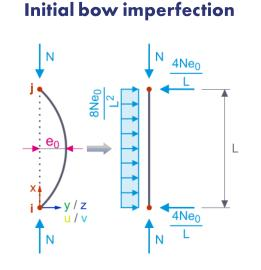
 $\alpha_{cr} > 10$ for elastic global analysis $\alpha_{cr} > 15$ for plastic global analysis



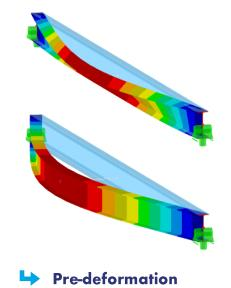


Equivalent geometric imperfections









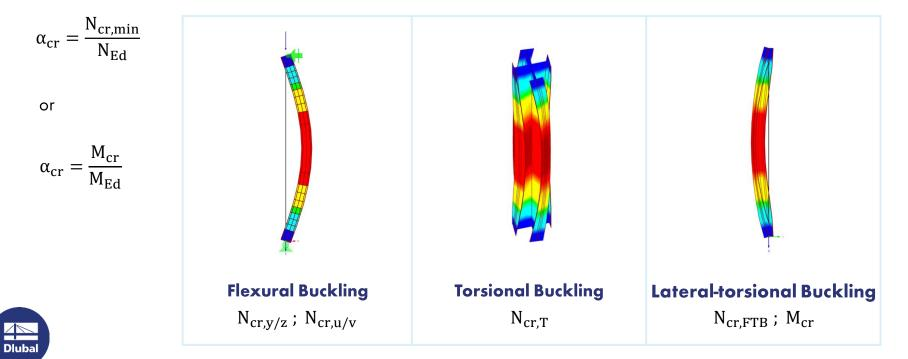




怸

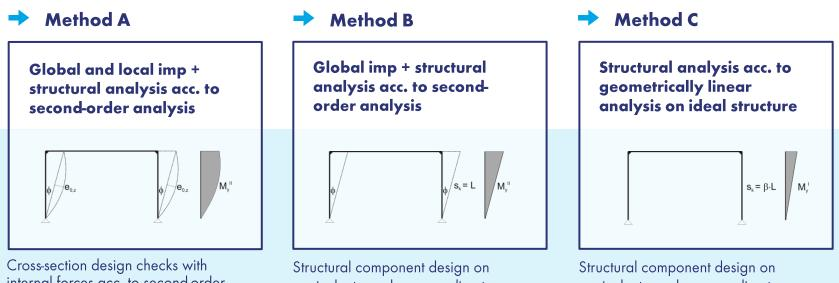
ONLINE TRAINING

Stability Analysis



13

Methods for Stability Analysis



Cross-section design checks with internal forces acc. to second-order analysis

Dluba

Structural component design on equivalent member according to Section 6.3 but with s_k=member length Structural component design on equivalent member according to Section 6.3

Flat Hall Frame

																					- - -	3	- 1	HEE PE HEE	45	0	ł	- Y		
1	^	ſ								Ì																		1		
	- 00:8-																													
										•									•											
	¥.									_	×																			
		4	•							ţ.																		╇		
				_	 	 12.000)	 	 	2		 	 	 - 15.0	000	 -	 	 	-		 	12.0	000					->-		
Ī		×																												
z																											A	bmessu	ungen	m]

Information

- Cross-Sections: see image
- Material: S235
- H= 8m; L1= 12m; L2= 15m; L3= 12m
- LC1 | Self-Weight: active
- LC2 | Snow: $s_{kinner} = 20 \text{ kN}$; $s_{kouter} = 10 \text{ kN}$
- LC3 | Wind: $w_{kl} = 2 \text{ kN/m}; w_{kr} = 1 \text{ kN/m}$

Tasks

- Apply Imperfections
- Stability analysis according to method B and method C



Free Online Services

Geo-Zone Tool

Dlubal Software provides an online tool with snow, wind and seismic zone maps.





T-Profile, T-Profile aus Stahl

With this free online tool, you can select standardized sections from an extensive section library, define parametrized cross-sections and calculate its cross-section properties.

-R.

FAQs & Knowledge Base

Access frequently asked questions commonly submitted to our customer support team and view helpful tips and tricks articles to improve your work.

Models to Download

Download numerous example files here that will help you to get started and become familiar with the Dlubal programs.





16

怸



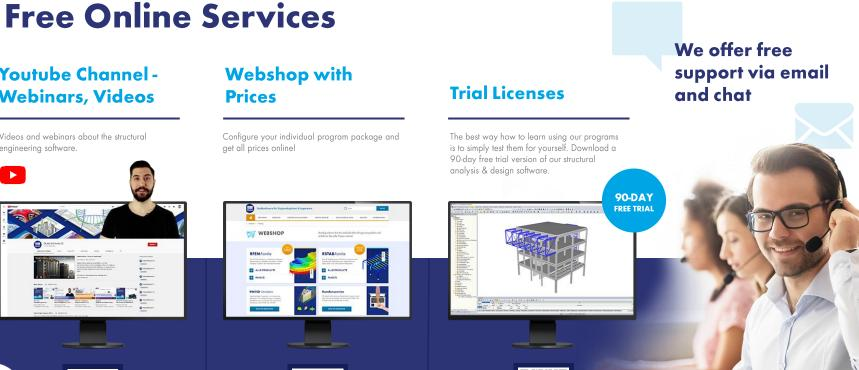
4 Dlubal











Videos and webinars about the structural engineering software.

Youtube Channel -

Webinars, Videos











Webinar

Get Further Details About Dlubal



Visit website www.dlubal.com

- Videos and recorded webinars
 - Newsletters
 - Events and conferences
- Knowledge Base articles



See Dlubal Software in action in a webinar Download free trial license



Dlubal Software GmbH Am Zellweg 2, 93464 Tiefenbach, Germany Phone: +49 9673 9203-0 E-mail: info@dlubal.com



www.dlubal.com